


INVERTER SCROLL CHILLER AIR





http://www.lg.com http://partner.lge.com

Distributed by



INVERTER SCROLL CHILLER AIR FEATURES & BENEFITS



High Efficient Inverter Technologies

- EER 2.65 / COP 3.2 / ESEER 4.79 / SCOP 3.2
- All Inverter Scroll Compressor
- Water Outlet Temperature Control Without Hunting
- Enhanced Heating Performance by Vapor Injection Cycle



Reliability & Stability

- Continuous Heating Operation
- Back Up Operation In Emergency Case
- Quick Maintenance Using Black Box Function
- Corrosion Resistance 'Ocean Black Fin'



Convenience

- Smaller Footprint Due to Compact Size
- Low Noise Level
- Silent Operation Function
- 5 Inch HMI Touch Controller with Various Functions

CONTENTS

06 > HIGH EFFICIENT **INVERTER TECHNOLOGIES**

- All Inverter Scroll Compressor
- · Lower Load Operation
- Vapor Injection

RELIABILITY & STABILITY

- Continuous Heating Operation
- Back Up Operation
- Corrosion Resistance (Ocean Black Fin)
- Black Box Function

10 > **CONVENIENCE**

- Compact Size
- Low Noise Level
- Silent Operation Function (Cooling Mode)
- HMI Touch Controller
- Centralized Control of LG CHILLER (Option)
- Easy BMS Interface

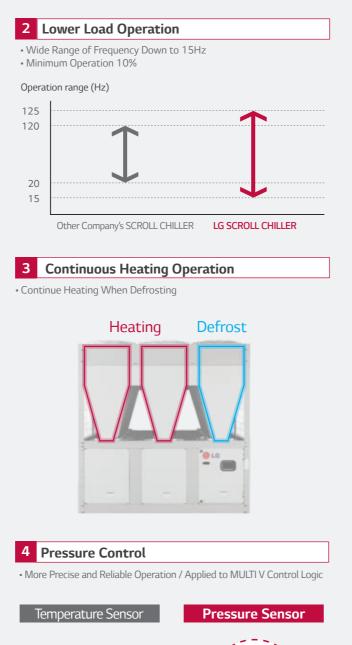
14 > **APPENDIX**

- Specification Heat Pump Model
- Specification Cooling Only Model

WHY LG INVERTER SCROLL CHILLER?

By applying world class EHP technology of MULTI V, high efficient and reliable operation has been achieved.



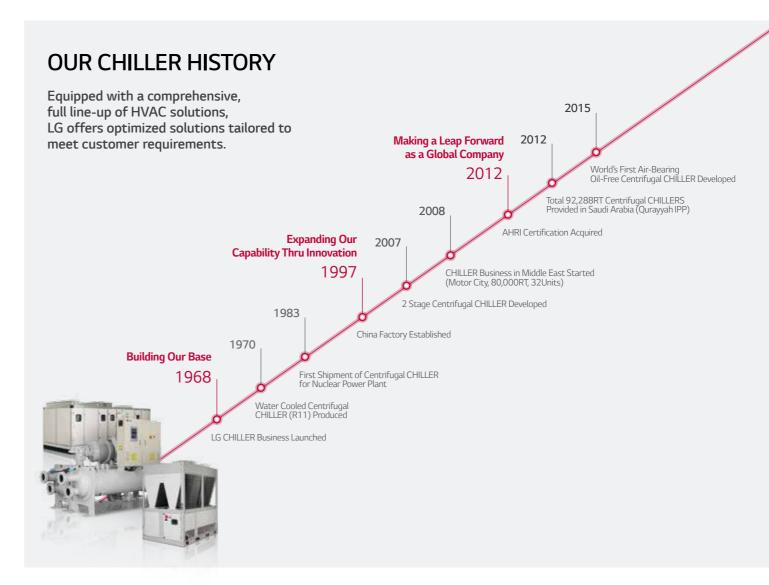


1 Inverter Technologies of LG EHP* • Vapor Injection and HiPOR™** • More Precise and Reliable Operation / Applied to MULTI V Contons Vapor Injection HiPOR™ Technology Temperature Sensor Pressure Sensor * EHP : Electric Heat Pump ** HiPOR™ : High Pressure Oil Return 5 R-410A Refrigerant • ODP* = 0, Eco-Friendly Refrigerant * ODP : Ozone Depletion Potential

LINE-UP

The capacities of base models are 60 / 123 / 185 kW and Max. 10 CHILLERS can be controlled by 1 central controller up to 1,850kW.





HIGH EFFICIENT INVERTER TECHNOLOGIES

INVERTER SCROLL

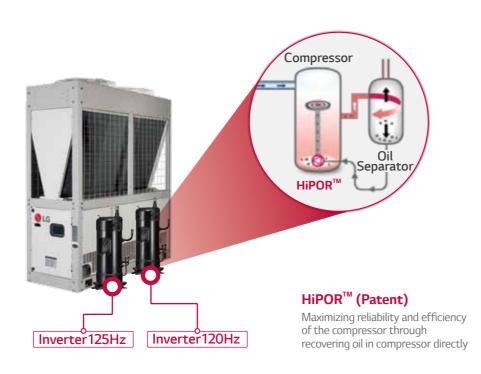
CHILLER AR

ALL INVERTER SCROLL COMPRESSOR

All inverter scroll compressor with HiPOR[™] (Patent) is applied to improve full load and part load energy efficiency.

All Inverter System

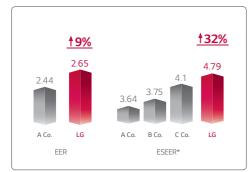
Wide operation frequency range 15 ~ 125 Hz



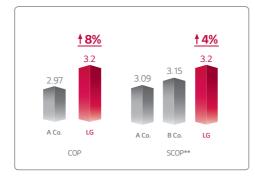
HIGH ENERGY EFFICIENCY

All inverter SCROLL compressors with MULTI V technologies improve energy efficiency.

Cooling Performance



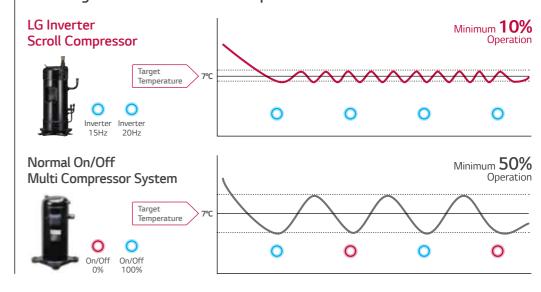
Heating Performance



- * 185 kW Heat pump model comparison
- * ESEER: European seasonal energy efficiency ratio ** SCOP: Seasonal coefficient of performance

LOWER LOAD OPERATION

10% Part load operation and minimizing water outlet temperature haunting with Inverter scroll compressors.



VAPOR INJECTION

Vapor injection technology (2 stage compression effect) improves heating performance by 27% for cold region.

Vapor Injection

• 2 Stage Compression Effect • Heating Performance ↑ • Energy Efficiency ↑ High Pressure Gas Discharge Mid Pressure Gas Suction Low Pressure Gas Suction Condenser High Temperature Discharge Suction 2nd STAGE Low Temperature Suction 1nd STAGE

Improved Heating Performance

• Thanks to Vapor Injection and HIPOR™ Technology, Heating Performance Improved by 27%

Heating Capacity

160%

HiPOR™+VI

140%

120%

100%

80%

Outdoor Temperature °C

-20 -15 -10 -5 0

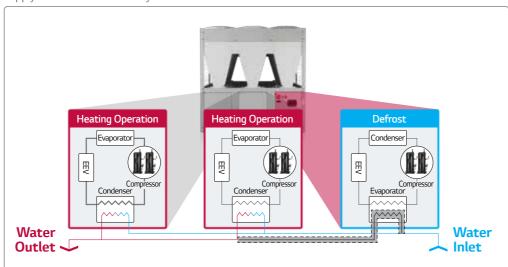
RELIABILITY& STABILITY

INVERTER SCROLL CHILLER AR

CONTINUOUS HEATING OPERATION

Continuous heating minimizes the decrease of water outlet temperature during defrosting for multi circuit model.

123kW (40 RT) and 185kW (60 RT) model with multi cycle can defrost each cycle individually to supply hot water continuously

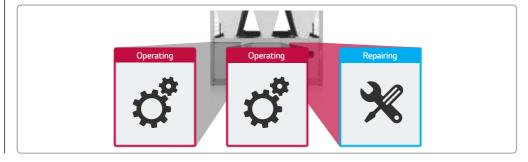


BACK UP OPERATION If one compressor or one cycle has a trouble or to be repaired, backup operation helps the whole unit to operate continuously.

Between Two Compressors



Among The Cycles



CORROSION RESISTANCE (OCEAN BLACK FIN)

'Ocean Black Fin' heat exchanger is highly corrosion resistant, designed to perform in corrosive environments such as contaminated and humid condition.

Black Fin

protection from corrosion.



BLACK BOX FUNCTION

Quick service can be done because operation data can be saved for 180 seconds before system failure.

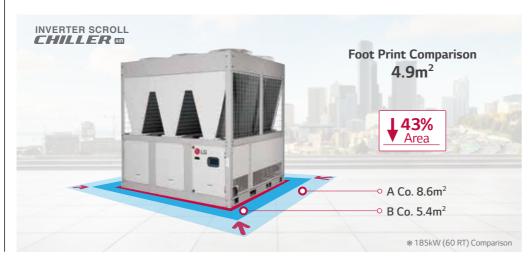


CONVENIENCE

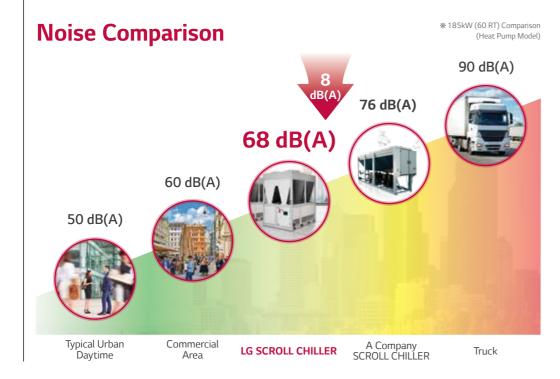


COMPACT SIZE

LG SCROLL CHILLER'S installation space is much smaller than A company's due to compact size. (43% Reduction)



LOW NOISE LEVEL Lower noise can remove complains from noise pollution and provide a quieter environment.



SILENT
OPERATION
FUNCTION
(COOLING MODE)

Silent operation function can reduce noise levels at night time by adjusting the fan RPM Condenser Far Capacity **▼**•Noise Peak Load Sound Level Reduce Noise 3dB Mode Start Highest Time Outdoor Temperature Day

CONVENIENCE

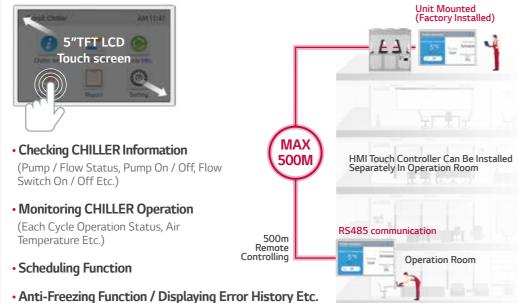


HMI TOUCH CONTROLLER

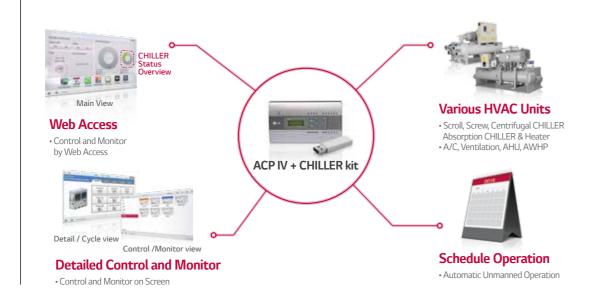
High level control option is preinstalled such as cycle monitoring, schedule control and demand control with HMI touch controller.

User Friendly HMI Touch Controller

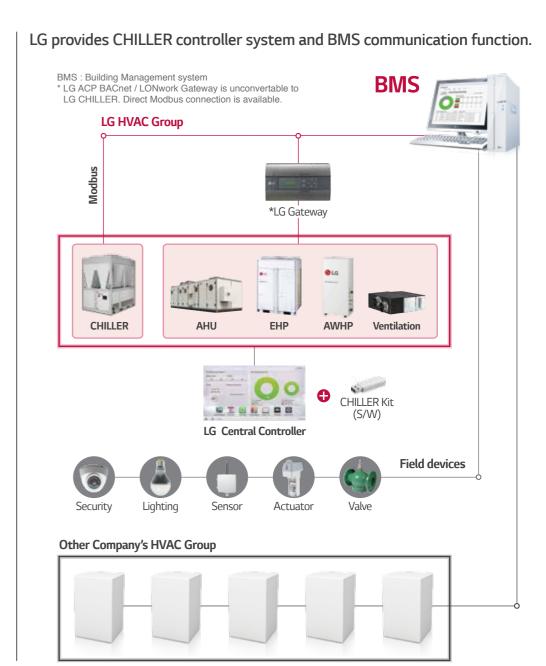
RS485 1Port, SD Card (Memory)



CENTRALIZED CONTROL OF LG CHILLER (OPTION) LG central CONTROLLER IV series (+CHILLER kit) provide CHILLER remote control and cycle monitoring (ACP IV: Max. 10 CHILLERS, AC SMART IV: Max. 5 CHILLERS).



EASY BMS INTERFACE



SPECIFICATION



HEAT PUMP MODEL



(LG) participates in the ECP programme for (EUROVENT LCP-HP program). Check ongoing validity of certificate: www.eurovent-certification.com

las, resta	r SCROLL CHILLER	Model	ACHH020LBAA	ACHH040LBAA	ACHH060LBAA
inverte	r SCROLL CHILLER		H/P	H/P	H/I
	Power	Phase, Lines, V	3, 4, 380~415	3, 4, 380~415	3, 4, 380~41
Capacity		kW	60.0	123.0	185.
	Cooling	RT	17	35	5
		kW	70.3	141.0	211.
	Heating	RT	20	40	6
Input	Cooling	kW	22.8	46.4	69.
Power	Heating	kW	22.0	43.9	65.
Max	Operating Current	А	52	104	15
	Cooling	W/W	2.63	2.65	2.6
Efficiency	Heating	W/W	3.20	3.20	3.2
	ESEER	W/W	4.79	4.79	4.7
SCOP		W/W	3.20	3.20	3.2
9	ound Pressure	dBA	67	68	6
Sound Power	Cooling	UDA	84	91	9
	Heating	dBA	85	92	9
	Туре	-	Scroll	Scroll	Scro
	No. of Compressor	EA	2	4	3010
		EA .	PVE	PVE	PV
Compressor	Oil Type		1,400*2		1,400*
	Oil Charge	CC		1,400*4	
	Sump Heater	W	60*2	60*4	60*
	Type	-	R410A	R410A	R410
Refrigerant	Amout of Charged	Кд	14	14*2	14*
	GWP	-	2087.5	2087.5	2087
	t-CO₂eq	-	29.23	58.45	87.6
	Туре	-	plate	plate	plat
Condenser	Pressure Drop	kPa	58.2	34	3
	Operating Maxium Pressure (Refrigrant/Water)	kg/cm²	42/10	42/10	42/1
	Standard Flow (Cooling / Heating)	LPM	172/202	353/404	531/60
	Inlet/Outlet Diameter		40A/40A	65A/65A	65A/65
	(Water Pipe)	mm			
	Туре	-	BLDC	BLDC	BLD
	No. of Fan	EA	2	4	
Fan motor	No. of Vanes	EA	4	4	
	Air Flow Rate	CMM	210*2 @1,000rpm	210*4@1,000rpm	210*6 @1,000rpr
	Motor Power	W	900*2	900*4	900*
Expension Unit		-	EEV	EEV	EE
	Weight	kg	540	1,030	1,53
Dimension	W	mm	765	1,528	2,29
	Н	mm	2,351	2,351	2,35
	D	mm	2,154	2,154	2,15
	Footprint	m ² /RT	0.097	0.094	0.09
Protection Devices	High/Low Pressure	-	0	0	(
	Anti Frost	-	0	0	(
	Reversed Phase Sensor	-	0	0	(
	Flow Switch	-	0	0	
Remote Control		-	Modbus	Modbus	Modbu
Power	Power Line	mm²	25.0mm ² × 5C	50.0mm ² ×5C	95.0mm ² ×5
Outlet Temperature	Cooling	°C	5~15	5~15	5~1
	Heating	°C	35~55	35~55	35~5
Ambient Temperature		°C	-10~48	-10~48	
	Cooling	°C	-10~48	-10~48	-10~4 -15~3
F	Heating	-0	-15~35	-13~35	-13~3

COOLING ONLY MODEL



(LG) participates in the ECP programme for (EUROVENT LCP-HP program). Check ongoing validity of certificate: www.eurovent-certification.com

Inv	verter SCROLL CHILLER	Model	ACAH020LBAA	ACAH040LBAA	ACAH060LBAA
lilverter SCROLL CHILLER			C/0	C/0	C/C
	Power	Phase, Lines, V	3, 4, 380~415	3, 4, 380~415	3, 4, 380~415
Capacity	Cooling	kW	60.0	123.0	185.0
	Cooling	RT	17	35	53
Input Power	Cooling	kW	22.8	46.4	69.8
Max Operating Current		А	52	104	156
Efficiency	Cooling	W	2.63	2.65	2.6
	ESEER	W/W	4.79	4.79	4.7
Sound Pressure		dBA	67	68	6
Sound power	Cooling	dBA	84	91	9
Compressor	Туре	-	Scroll	Scroll	Scro
	No. of Compressor	EA	2	4	
	Oil Type	-	PVE	PVE	PV
	Oil Charge	CC	1,400*2	1,400*4	1,400*
	Sump Heater	W	60*2	60*4	60*
Refrigerant	Туре	-	R410A	R410A	R410
	Amout of Charged	Kg	15	15*2	15*
Remgerant	GWP	-	2087.5	2087.5	2087.
	t-CO ₂ eq	-	31.31	62.63	93.9
Condenser	Туре	-	Plate	Plate	Plat
	Pressure Drop	kPa	58.2	34	3
	Operating Maxium Pressure (Refrigrant / Water)	kg/cm²	42/10	42/10	42/1
	Standard Flow(Cooling)	LPM	172	353	53
	Inlet/Outlet diameter (Water pipe)	mm	40A/40A	65A/65A	65A/65A
Fan Motor	Туре	-	BLDC	BLDC	BLD
	No. of Fan	EA	2	4	
	No. of Vanes	EA	4	4	
	Air Flow Rate	CMM	210*2 @1,000rpm	210*4@1,000rpm	210*6@1,000rpr
	Motor Power	W	900*2	900*4	900*
Expension Unit		-	EEV	EEV	EE
	Weight	kg	525	1,000	1,47
Dimension	w	mm	765	1,528	2,29
	Н	mm	2,351	2,351	2,35
	D	mm	2,154	2,154	2,15
	Footprint	m²/RT	0.097	0.094	0.09
Protection Devices	High/Low Pressure	-	0	0	(
	Reversed Phase Sensor	-	0	0	(
	Flow Switch	-	0	0	(
	Remote Control	-	Modbus	Modbus	Modbu
Power	Power Line	mm²	25.0mm ² × 5C	50.0mm ² × 5C	95.0mm ² × 50
Outlet Temperature	Cooling	°C	5~15	5~15	5~1
Ambient Temperature	Cooling	°C	-10~48	-10~48	-10~4
	Earth Leakage Breaker	A	75	125	200